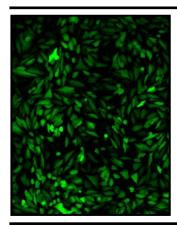




LINTERNA™ CELL LINES **GREEN FLUORESCENT U20S CELLS**



LINTERNATM - U2OS Cell line **Product Name:**

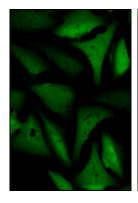
P20116 **Catalog Number:** Cell Line: U₂OS Fluorescent Protein: turboGFP

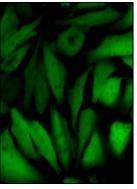
Resistance:

Puromycin >3x10⁶ cells in Cryopreserved vials Format:

Liquid Nitrogen Storage:

A novel green fluorescent U-2 OS cell line has been developed through stable transfection with turboGFP protein. This cell line expresses green fluorescent protein as free cytoplasmatic protein.





TurboGFP U-2 OS cell line is stably-transfected and it is ready to use in cell-based assay applications. This stably transfected cell line provides consistent levels of expression, which helps to simplify the interpretation of the results. This cell line is intended to be used as an "in vitro" model for research studies.

📀 About U-2 OS Cell line

The U2OS cell line, originally known as the 2T line, was cultivated from the bone tissue of a fifteen-year-old human female suffering from osteosarcoma. Established in 1964, the original cells were taken from a moderately differentiated sarcoma of the tibia, U2OS cells exhibit epithelial adherent morphology.

The human osteosarcoma U2OS cell line is one of the first generated cell lines and is used in various areas of biomedical research. Proteins expressed by U2OS cell line include 11 protooncogenes (FKBP4, SRC8, PSD10, FUBP1, PARK7, NPM, PDIA1, OXRP, SET, TCTP and GRP75) related to the cancerous state of this cell line.

Use Restriction This product contains a proprietary nucleic acid coding for a proprietary fluorescent protein intended to be used for research purposes only. No rights are conveyed to modify or clone the gene encoding fluorescent protein contained in this product, or to use the gene or protein other than for non-commercial research, including use for validation or screening compounds. For information on commercial licensing, contact Licensing Department, Evrogen JSC, email: license@evrogen.com



🔊 About turboGFP protein

tGFP is an improved variant of the green fluorescent protein CopGFP cloned from copepoda Pontellina plumata (Arthropoda; Crustacea; Maxillopoda; Copepoda). possesses bright green fluorescence (excitation/ emission max = 482/ 502 nm) that is visible earlier than fluorescence of other green fluorescent proteins. TurboGFP is mainly intended for applications where appearance of bright fluorescence is crucial. It is specially recommended for cell and organelle labeling and tracking the promoter activity.

S Quality Control

All cells are performance assayed and test negative for mycoplasma, bacteria, yeast and fungi. Cell viability, morphology and proliferative capacity are measured after recovery from cryopreservation. Innoprot guarantees stable expression for many generations and provides support for cell culture and visualization.

THIS PRODUCT IS FOR RESEARCH PURPOSES

ONLY. It is not to be used for drug or diagnostic purposes, nor is it intended for human use. Innoprot products may not be resold, modified for resale, or used to manufacture commercial products without written approval of Innovative Technologies in Biological Systems, S.L.

